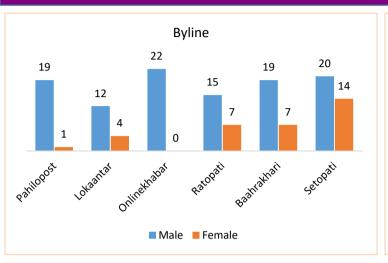
Female Byline Increases by

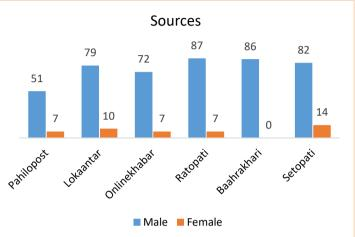
GENDER
JUSTICE
MONITORING
July to

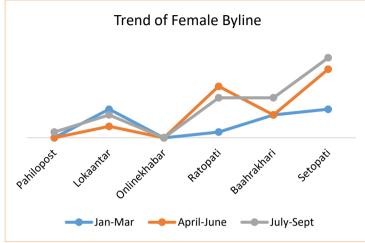


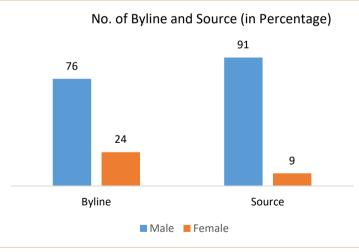
July to September 2018

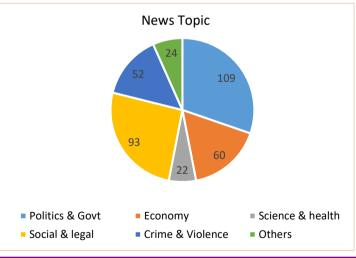


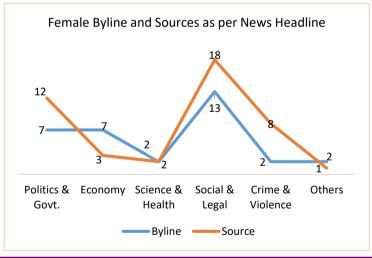












Note: This info-graphic deals with the monitoring of main news contents from 6 online news from July to September 2018. The data generated after procedural observation have been categorized into various headings, thereby giving clear visualization of the study report. It is appreciative that most of the online media have increased female byline these three months.

